## Undergraduate Student Degree Progress

Ian Whitney - ASR whit0694@umn.edu



# A Story

- A Quest
- Illusion of Success
- Things Look Grim
- A Dramatic Turnaround
- Triumph



### **The Quest**



#### What percentage of UMNTC Fall 2016 admits are on track to graduate in 2020?



### Attempt One: PeopleSoft



## PeopleSoft

- Find 2016 Admits
- Calculate Credits
- > 30, on track!



#### Setback One

## UNDERWATER BASKET WEAVING with

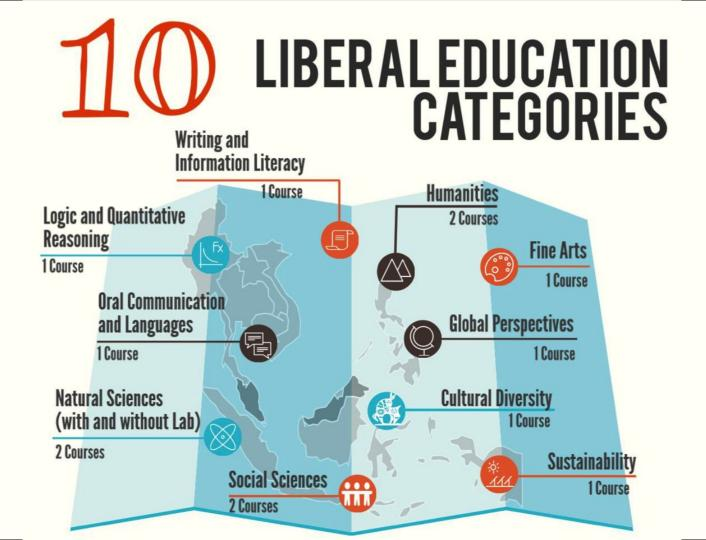
ALEXI +UELTZEN

## PeopleSoft - Take 2

- Find 2016 Admits
- Calculate Credits
- Limit to those in department
- > 30, on track!



#### Setback Two



## PeopleSoft - Take 3

- Find 2016 Admits
- Calculate Credits
- Limit to those in department
  - Or Lib Eds
- > 30, on track!



#### Setback Three

## UNDERWATER BASKET WEAVING with

ALEXI +UELTZEN



### **Attempt Two: PCAS**



#### Setback Four



### **Attempt Three: DARS/APAS**




### DARS/APAS

- Query Our Students
- > 30 Degree Applicable Credits? On Track!



#### **Setback Five**



## DARS/APAS: Take 2

- Run APAS for all our students
- Query Our Students
- > 30 Degree Applicable Credits? On Track!



#### Setback Six



## DARS/APAS: Take 3

- Run APAS for all our students
- Copy the data to our own database
- Query our students
- > 30 Degree Applicable Credits? On Track!



#### Setback Seven

Q_NO 🕸 RTABX	🕸 STABX	<b>₿ ETABX</b>	<b>∲ ҮТ</b>		♦ XCOURSE			🕸 GPAHRS	GPAPTS		GRADE	∲ IP {	WHATIF
260 06	024	001	20119	1ENGL1T1C3		4	4	4	12	3 E			
260 02	002	001	20119	1ENGL1T1C3		4	4	4	12	3 E	B B		
26034	094	001	20119	1ENGL1T1C3		4	4	4	12	3 E	B B		
26007	011	001	20119	1ENGL1T1C3		4	4	4	12	3 E			
26016	036	001	20119	1ENGL1T1C3		4	4	4	12	3 E	B B		
26004	011	001	20119	1ENGL1T1C3		4	4	4	12	3 E			
	027			1ENGL1T1C3		4	4	4	12	3 E			
260 08	025	001	20119	1ENGL1T1C3		4	4	4	12	3 E			
26035	102			1MUS 1T1X4		3	3		11.001				
				1MUS 1T1X4		3	3		11.001				
				1MUS 1T1X4		3	3		11.001				
				1MUS 1T1X4		3	3		11.001				
260 08	025			1MUS 1T1X4		3	3		11.001				
				1MUS 1T1X4		3	3		11.001				
260 06	024	002		1MUS 1T1X4		3	3	3	11.001	3.667A	A- A-		
				1MUS 1T1X4		3	3		11.001				
				1MUS 1T1X4		3	3		11.001				
	002			1MUS 1T1X4		3	3	3	11.001	3.667 A	A- A-		
				1BIOL1T01U		4	4	4	12	3 E			
				1BIOL1TØ1U		4	4	4	12	3 E			
				1BIOL1T01U		4	4	4	12	3 E			
				1BIOL1T01U		4	4	4	12	3 E			
				1BIOL1T01U		4	4	4	12	3 E			
				1BIOL1T01U		4	4	4	12	3 E			
				1BIOL1T01U		4	4	4	12	3 E			
				1BIOL1TØ1U		4	4	4	12	3 E			
				1ENGL1T1C6		3	3	3	9	3 E			
26017				1ENGL1T1C6		3	3	3	9	3 E			
260 06	024	004	20123	1ENGL1T1C6		3	3	3	9	3 E	B B		

### **Things Look Grim**





### **A Dramatic Turnaround**





# Student Degree Progress As A Service!



# It Does The Hard Work For You



## Integrated

- DARS/APAS
- PeopleSoft
- APLUS
- National Student Clearinghouse



### Relevant

- What Degrees are a student pursuing?
- How much progress have they made?
- Which courses apply to the degree?



## Up To Date

- Data refreshed whenever the student
  - Changes their enrollment
  - Gets grades
  - Gets credit for a non-umn course
  - Gets an exception
- Or the requirements of their degree change



# 5 minutes

#### From change to new data in SDP

Academic Support Resources Office of Undergraduate Education



UNIVERSITY OF MINNESOTA Driven to Discover



## **Using The Service**



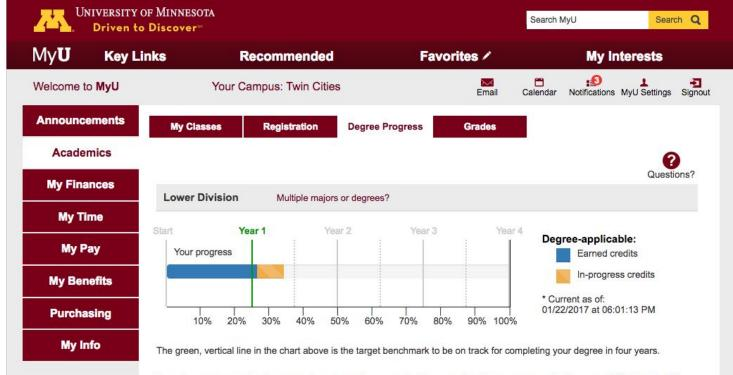
# 'Customer' Types

- Current Data for A Student
- Current Data for Many Students
- Data Over Time for Many Students



#### **Current Data for a Student**





Your degree progress bar is an overview of your degree-applicable earned and in-progress credits from your APAS report. This information will be updated monthly or when a change is made to your academic record, such as declaring a major or changing registration.

What to do next

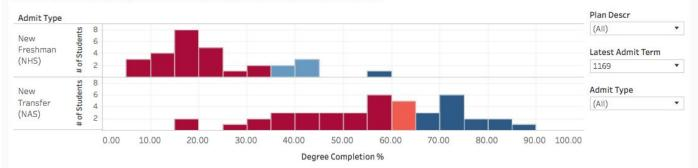
#### **Current Data for Many Students**



On Track Dashboard - by student	On Track Dashboard - by cohort	Degree Clearance Dashboard
---------------------------------	--------------------------------	----------------------------

#### "On Track" Dashboard by Cohorts

Degree completion percentage for students grouped by admit term and type. Filter the charts above to display the related student-level detail below. Includes students with active major plans only; does not display completed or discontinued plans.



#### Student Detail

Latest Admit Term	Admit Type	Full Name	EMPLID	Plan Descr	Concatenated Subplans	
	New					5.43%
	Freshman					9.44 %
	(NHS)					9.44 %
						11.95 %
						13.37 %
						13.79 %
					)	14.33 %
						15.07 %
						15.43 %
					)	15.70 %
					)	15.79 %
						15.86 %
						16.46 %
						19.14 %
						19.72 %
						20.51 %
					1	21.25%
						0.00 20.00 40.00 60.00 80.00 100.00

#### **Data Over Time for Many Students**



#### Information Technology

#### Enterprise Data Warehouse

University data organized in integrated subject areas, optimized for analytics and reporting.



#### **A Sneak Preview**



# Coming Up

- User Group
  - SDP Service Users
  - https://z.umn.edu/sdp\_service\_users
- Documentation
- Governance
- Other Campuses
- 1Help, ARFs, Use Agreements
- More!



### **Questions?**

#### Ian Whitney whit0694

#### Michael Brown mlbrown





```
SELECT degrees student id
       degrees name,
       degrees pct complete
FROM
       degrees
       inner join admissions
               ON admissions student id = degrees student id
       admissions.admit type = 'NHS'
WHERE
       AND admissions.campus = 'UMNTC'
       AND admissions term = '1169'
       AND degrees.degree type = 'major'
       AND degrees.status = 'Active'
ORDER
       BY degrees pct complete
```

